

### TEACHER SLIDE

#### **Contents**

- Slide 3 Guess the article images as clues to identify the article
- Slide 4 Introducing the article
- Slide 5 What do you need to be heard? the question
- Slide 6 What do you need to be heard? some answers
- Slide 7 and 8 Primary activities
- Slide 9 and 10 Secondary activities
- Slide 11 Reflection
- Slide 12 Extension

#### Instructions

This flexible resource is intended to provide you with some easy to use, appropriate rights-related learning to share with your children, their families and your colleagues.

Please **edit out** non-relevant slides before sharing with students.

Please **check** the content works for your learners and feel free to add any content that would make the material more relevant to your setting.



# GUESS THE ARTICLE

These pictures provide a clue to this week's article.

How do these pictures help you? Can you guess how they are linked together?

Write down your thoughts or discuss with someone in your house.







## INTRODUCING... ARTICLE 12



Martin introduces Article 12 - Respect for the views of the child

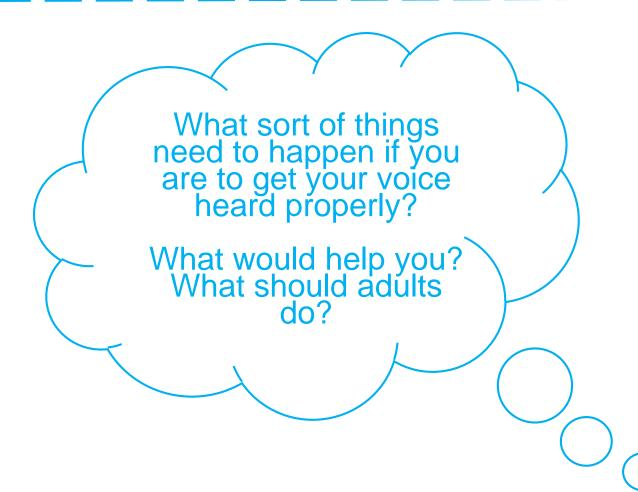


Every child has the right to express their views, feelings and wishes in all matters affecting them, and to have their views considered and taken seriously.

This right applies at all times, for example during immigration proceedings, housing decisions or the child's day-to-day home life.



#### WHAT DO YOU NEED TO BE HEARD?



Write them down and then compare your answers with the next slide.

#### **HOW MANY OF THESE DID YOU GET?**

- Being properly listened to
- Information about the situation so that you can comment properly
- Help to communicate your ideas if you need it
- An invitation or opportunity to give your views in a way that works for you
- Feed-back so that you know your views have been heard
- Feeling that your voice counts
- Trusting that you can speak honestly even if your opinion is different from many others
- Believing that your opinion is welcome and respected

### **ACTIVITY TIME**

All these activities are related to...



Can you think of any stories or films in which children's voices are really listened to and it makes a difference? If you think of one, tell somebody about it.

You don't need to do every single activity but if you have time you can do more than one.

In some stories children's views are ignored. Have you read 'Not Now Bernard!'? If not watch this story. What would you say to Bernard's parents if you had the chance?

Write to your headteacher or your School Council with your ideas about the learning activities being set for you. Explain the things you find helpful and suggest things you might like to do differently.




Design a poster for display about the importance of Article 12.


\*

Have you ever thanked people at home who are good at listening to you?

Design a card or picture, or write a letter to thank them for hearing your voice.

Write a creative story, a poem, a short play script or a piece of art using the title 'Head My Voice'. Share it with your teacher and class.





Are you familiar with organisations such as Childline and YoungMinds which support young people to express their views, concerns and worries. If not, spend a while exploring their website, you might find some of the guidance interesting or helpful. Think about sharing this information with your friends.

Find out about a child or young person who made sure their voice was heard. You could choose Malala Yousafzai or Greta Thunberg or see if you can find out about somebody less well known.



JINICEE/Abubak

# ACTIVITY TIME

These activities will help you understand how...



Find out how your school is listening to students' opinions and views during this time of school closure.


This short film was made by a Scottish charity called 'Families Outside'. It helps explain why Article 12 is important. Watch now.



After you have watched the short film write down three reasons why children's opinions should be taken seriously by adults.

...can relate to your life. You don't need to do every activity, just do as many as you can.

If you were to stand for election to your School Council or Pupil Parliament next year what would you say in your speech or manifesto? Start drafting it now!



## **ACTIVITY TIME**


Visit the Unicef Voices of Youth home page and find out more about your voice can join with young people all over the world.



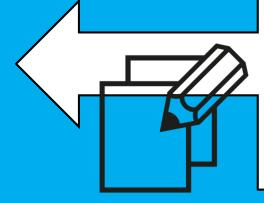


The Unicef Youth Advisory Board have written an open letter asking the UK Government to directly address children in a special coronavirus broadcast. Will you help them by adding your name? unicef.uk/open-letter

Has your school shared websites for organisations which support young people to express their views and concerns? If not, spend some time researching these organisation to see if they have any helpful guidance and share that with your class.



Find a song, poem or short video about the importance of being listened to and share with your friends, your family, your teachers.



Carry out a short research project about young activists who have made their voices were heard. Start by reading profiles of youth activists - from page 28 of our 2019 OutRight pack - then find out more about them through online research and present your findings to your teacher in a two page report.

### REFLECTION

#### Spend a few minutes thinking about these questions.

- Try to find somewhere quiet for a few minutes, sit comfortably and be as still as you can... just try to relax... and listen to the sounds, within your body, close by and further away. Try this short guided meditation.
- How does it feel when you know that an adult has really listened to you?
- How can we show our appreciation and why is this important?
- How can we respect other people's right to have their voice heard? Even when we disagree?
- Ask yourself what could I do to make my voice stronger? What should I really speak up about? How can I do this?

Write down your answers or talk to people in your home.





## EXTENSION ACTIVITY

Article 12 is one of four **General Principles** of the Convention (the others being Articles 2, 3 and 6)

- All rights are equally important but these four Articles have a special role to play. This is because, as well as having full meaning on their own, they all apply to each of the other rights in the Convention too. So, for example, if you look at the right to relax and play, the views of the child should have a role.
- Have a look at a variety of rights and ask yourself how does Article 12 apply to or add to our understanding of each right.

You can find a summary of the whole Convention here







